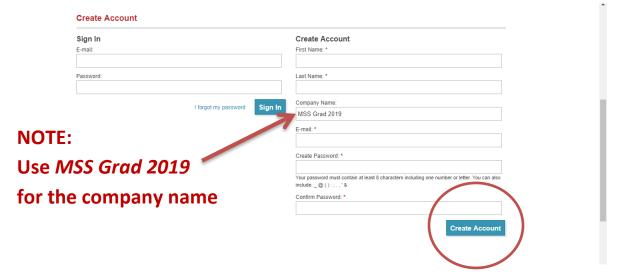
Order 2019 MSS Grad Wear online!

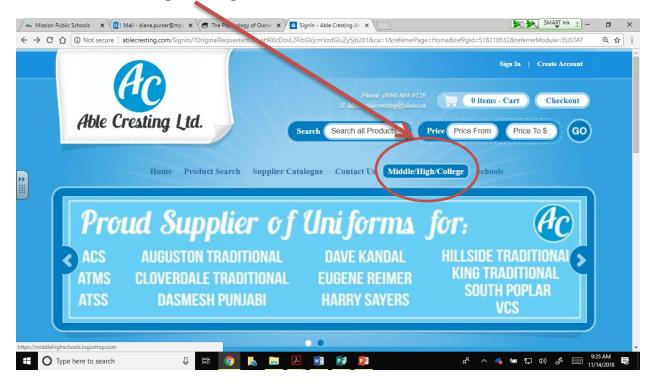
STEP 1: Access the Able Cresting Website http://www.ablecresting.com/




STEP 2: Create an Account and Sign in




STEP 3: Click the Middle/High/College link



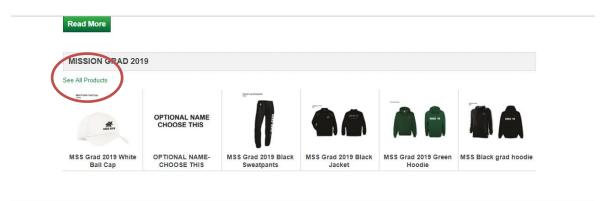
STEP 4: Click the MSS Grad 2019 link to access our grad wear options



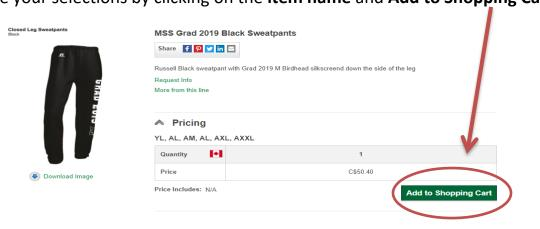
Our school page is shown below.



STEP 5:Scroll down to **MISSION GRAD 2019**. Click See All Products to view all options.



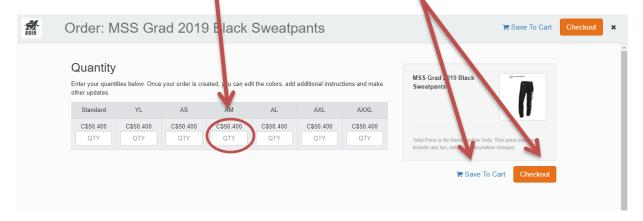
STEP 6: Make your selections by clicking on the item name and Add to Shopping Cart.



Step 7:

Indicate the **quantity and size** desired by entering a quantity number in the appropriate size column.

Click Save To Cart to continue shopping or click Checkout to process your order.

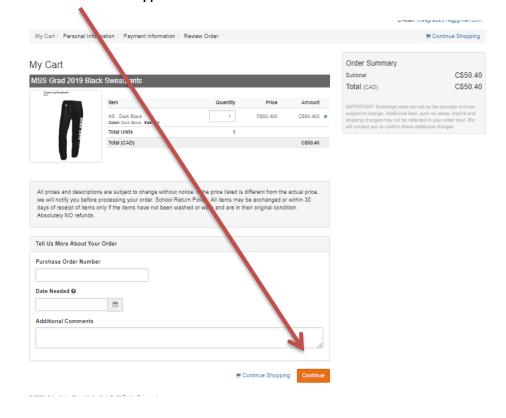


SIZING

YL = Youth Large | AS = Adult Small | AM = Adult Medium | AL = Adult Large etc.

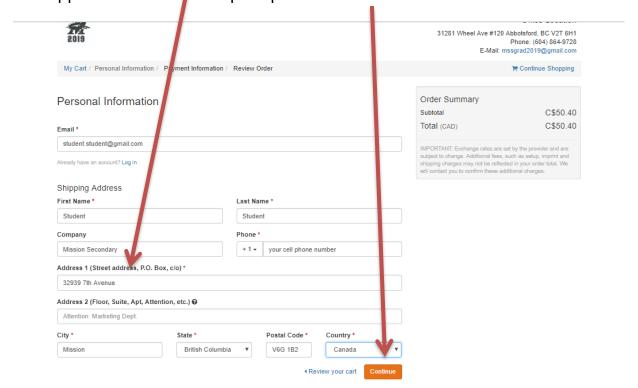
Step 8:

Click **Continue** to bypass this first screen of Personal Information.



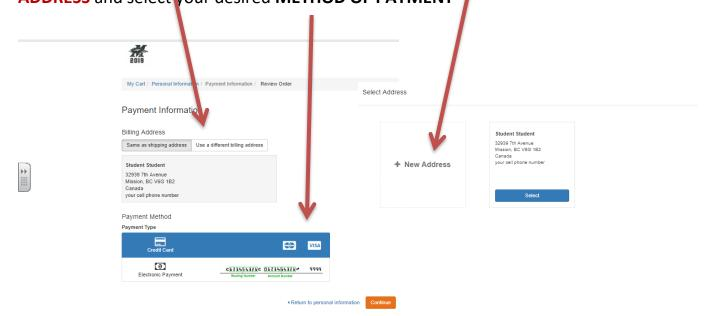
Step 9:

Enter the **Mission Secondary address** as the Shipping Address. All Grad wear will be shipped to the school for pickup. **Click Continue**.



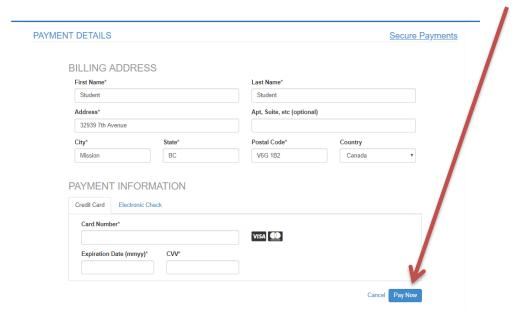
STEP 10:

Choose **Use a DIFFERENT BILLING ADDRESS**. Click **+New Address** to enter **YOUR ADDRESS** and select your desired **METHOD OF PAYMENT**



STEP 11:

Enter **YOUR HOME ADDRESS** for the **billing** address (it must match the address information attached to the credit card used for payment). Click **PAY NOW**



Step 12:

Review your order to ensure all information is accurate and click **Submit Order NOTE: Shipping Address:** Mission Secondary address | **Billing Address:** YOUR address (must match credit card)

Step 13:

Confirmation of your order is provided, and an email will be sent to the address you provided earlier. You're done!

